1° Ed. Primaria Natural Science

UNIT 0: MEET ME

Draw and write.

Student Card	
Name :	
Class :	
Age :	
Address :	
Birthday :	_
Ноbby :	

UNIT 1: ALL ABOUT ME


- I. Cut out the body parts.
- 2. Paste them on a piece of paper to make a body.



© Macmillan/McGraw-Hill

My body has three sections: my head, my torso and my limbs. My arms and legs are limbs.

Point to this parts in the photo.



✤ Match the words related to the face.



Eyelashes	Forehead	Ear	Cheeck
Chin	Nose	Mouth	Eyebrow

EMOTIONS

We all have feelings. We show our feelings with our faces by smiling when we are happy or frowing when we are sad.

Look at the words bellow and write them in one of the boxes, drawing that emotion on the blank face.




The five senses. Draw a line from each

picture to the matching words.



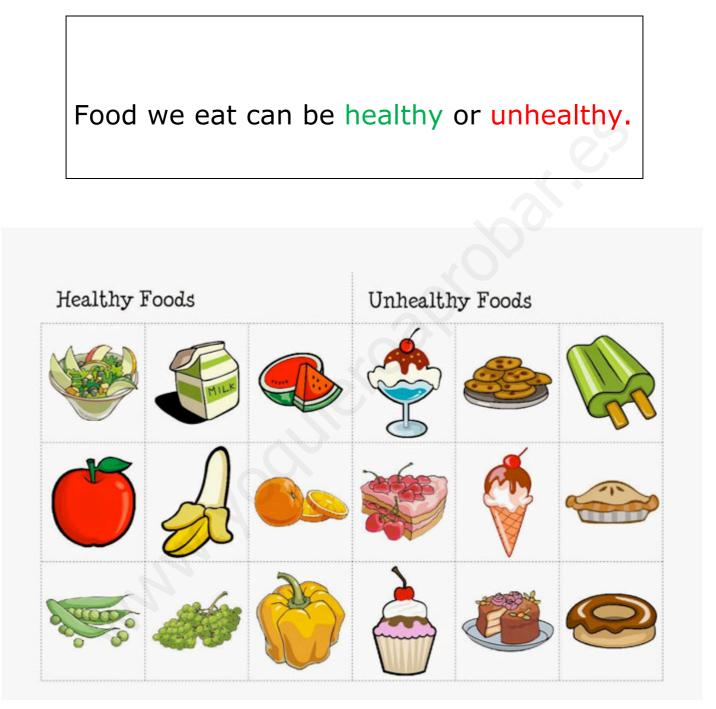
UNIT 2 :HEALTHY HABITS



watermelon

in *orange* if animal sorce or *green* if plant





Circle in green healthy food and red unhealthy food.



UNIT 3: LIVING THINGS

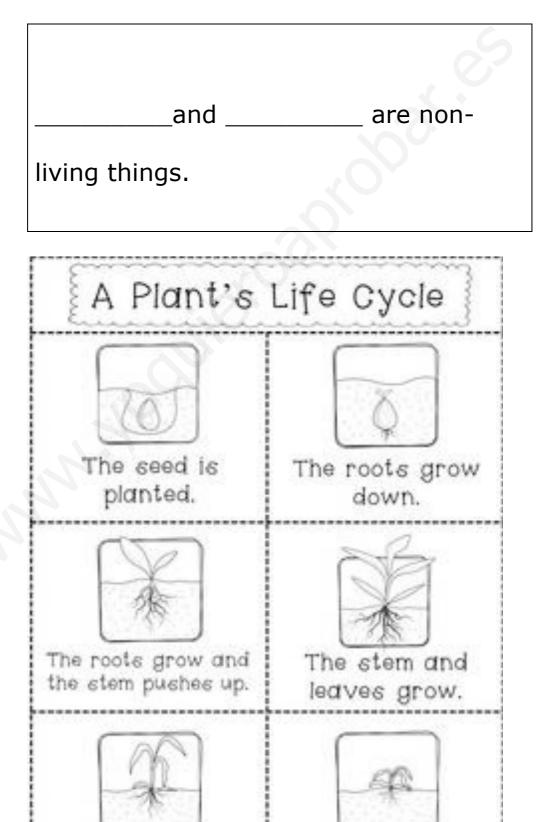
Animals and plants are *living things*. Living things

are **born**, they **grow**, they reproduce and they **die**.

Colour the living things.




Complete the sentence with words from the



picture.


Cut and stick in the correct order.



?

?

UNIT 4 : ANIMALS







An animal that <u>only</u> likes to eat **plants**.

Omnivore

An animal that likes to eat plants <u>AND</u> meat.







An animal that <u>only</u> likes to eat **meat**.

Circle all the Carnivores



Circle all the Omnivores




Animals have different *habitats*. Some

animals live on *land* and some animals live in *water* or *air*.



 ♦ Circle land animals in green and water animals in blue.



?

UNIT 5: WHAT IS MADE OF?

METAL	PAPER	FABRIC
WOOD	GLASS	PLASTIC

What are these objects made of?



Circle the natural objects and colour them.



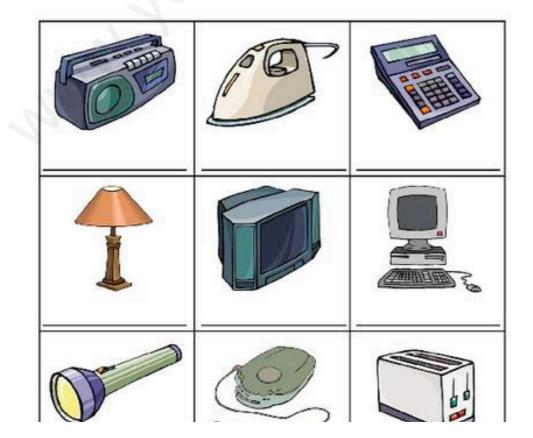
UNIT 6: HOW DOES IT

WORK?

Some machines have a *plug* and use electricity

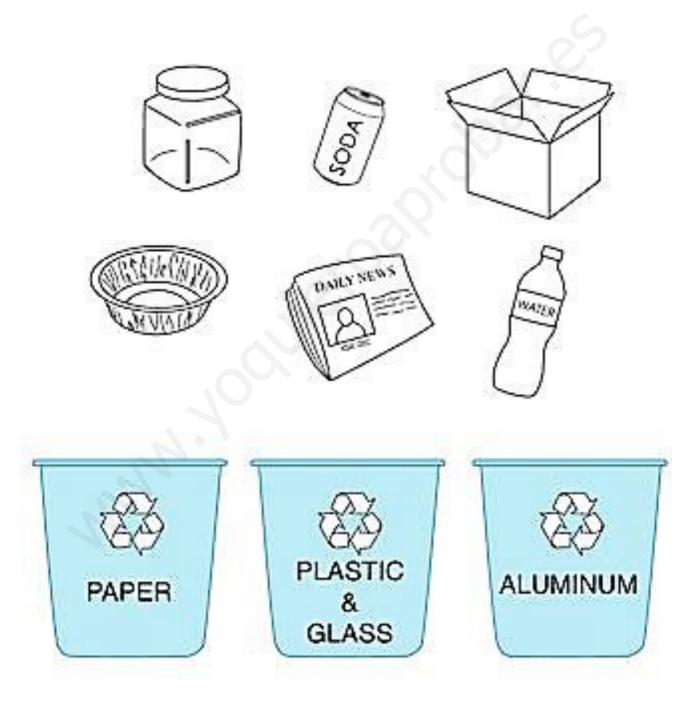
from the *mains*. Other machines use *batteries*.

Not all the things below are powered by mains electricity. Some are powered by batteries. Label each picture with 'mains' or 'batteries'.



	REUSE	RECYCLE
Walk or ride a bike instead of driving	Use refilable water bottles	Recycle plastic containers
Use energy efficient bulbs and appliances	Use re- useable grocery bags	Recycle soda cans
Turn the water off when brushing your teeth	Use re- useable lunch boxes	Recycle cardboard boxes
Compost food to change it into rich soil	Use the back side of paper	Recycle paper newspapers and magazines
BUY LESSI	Reuse materials for crafts	Compost leaves and yard waste

Colour each item and match it to the correct bin.



Label the different parts of a

computer.

Keyboard	Mouse	Screen	Printer



